

Connecting to the SPC-Members Wi-Fi network (MacOS)

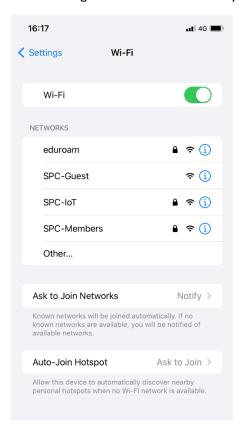
Before you connect

You'll need to know your St. Peters college account username and password:

- Your username will be the first part of your Oxford Single Sign-On (for instance spet1234).
- If you don't know your college password it can be changed at this website:
 - o https://college-account.spc.ox.ac.uk

Find and join the network on your iphone

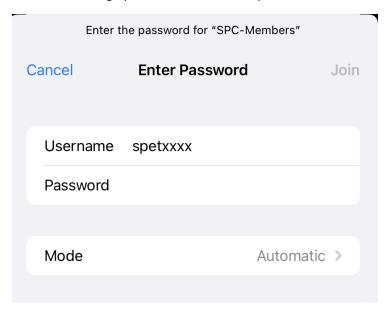
Click 'Settings and select Wi-Fi' from your Apple iphone and click on the SPC-Members network:



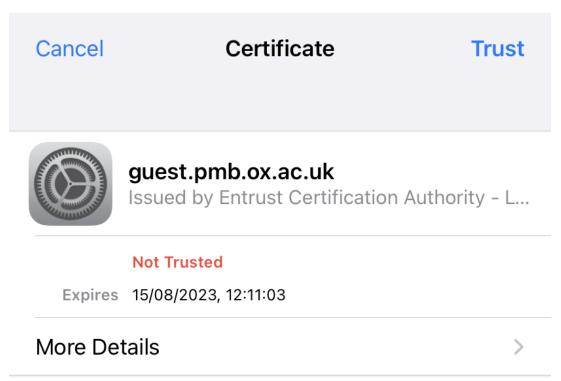
Next, supply your username and password:

Username: spetxxxx – please replace with your SSO number

Password: College password – if unknow please reset as mentioned earlier in instructions



During connection, you may see a Certificate verification message, click 'Trust':



You should now be connected (tick icon):

